







WE'RE BUILT FOR THIS

Can-am 2019















DEFENDER

FROM TOP TO BOTTOM, CAN-AM DEFENDER SIDE-BY-SIDES HAVE BEEN ENGINEERED TO OVERCOME OBSTACLES AND MAXIMIZE A HARD DAY'S WORK.

TOUGH

Designed from the core to stop, steer, and perform with confidence, the Can-Am Defender is equipped to never quit. With one of our heavy-duty Rotax® engines, not only will it take on your never-ending to-do list, it'll ask for more.

CAPABLE

Built with Can-Am's legendary reliability Defender thrives on a hard day's work. If you can think it, chances are the Defender can do it.

CLEVER

When you sweat the details, you'll relish in your results. Engineered to adapt to its rider's needs, the Can-Am Defender can conquer anything you throw at it: from the farm, to the ranch, to the hunt, to a ride with family and friends. It does it all. And with smart solutions like cockpit storage and a cargo box, you'll be able to store whatever you need for whatever you're doing.

WE'RE BUILT FOR HARD WORK **DEFENDER**



DEFENDER



COLOR

HARD ON WORK. EASY ON YOUR WALLET.

KEY FEATURES

Rotax engine options: HD5/HD8 Engine Power: 38 hp/50 hp

- Integrated front steel bumper
- VERSA-PRO bench seat
- Central HMW skid plate

DEFENDER DPS"



A MACHINE THAT GOES WHERE YOU TELL IT TO EVERY STEP OF THE WAY.

KEY FEATURES

Rotax engine options: HD5/HD8/HD10 Engine Power: 38 hp/50 hp/72 hp

- Dynamic Power Steering (DPS)
- $\bullet \ Visco\text{-Lok}^\dagger \ \mathbb{Q} E$
- Aluminum wheels

COLOR/ENGINE

(HD8 only)

(HD10 only)
(HD5 & HD8 only)

*Also available in 6-passenger MAX configuration (HD8 & HD10)





CAPABILITY, VERSATILITY, AND RELIABILITY HAVE NEVER LOOKED THIS GOOD.

KEY FEATURES

Rotax engine options: HD8/HD10 Engine Power: 50 hp/72 hp

- XT Front bumper
- Full hard top, full skid plate
- 4,500 lb (2,041 kg) winch

COLOR



*Available in 6-passenger MAX configuration



WHO EVER SAID ROCKS, RUTS, AND ROUGH WEATHER CAN'T BE COMFORTABLE.

KEY FEATURES

Rotax engine options: HD8/HD10 Engine Power: 50 hp/72 hp

- Full cab enclosure
- Integrated heater kit
- Full hard roof with liner and interior dome light

COLOR

(HD10 only)

*Available in 6-passenger MAX configuration (HD10 only)

^1-YEAR MANUFACTURER LIMITED WARRANTY: Effective as of June 1st, 2018. Eligible units are new and unused 2019 Can-Am Defender models.

Subject to the exclusions, limitations of liabilities and all other terms and conditions of BRP's limited warranty.

DEFENDER XT

ACCESSORY LIST

This Vehicle: Defender XT HD10

Rear bumper, rear body side protectors

1 Headache rack

2 Bed wall extender



THE PERFECT COMPANION FOR WHEN YOU'RE ON THE HUNT.

COLOR

KEY FEATURES Rotax HD10 engine

Engine Power: 72 hp

- Double Kolpin Stronghold Gun Boots
- Heavy-duty front steel bumper with front aluminum pre-runner skid plate and rock sliders
- 4,500 lb (2,041kg) winch

DEFENDER XT-P



THE PERFORMANCE AND CAPABILITY TO GO WHERE YOU WANT, WHEN YOU WANT.

KEY FEATURES

Rotax HD10 engine Engine Power: 72 hp

- Sporty look
- FOX† PODIUM 2.0 shocks
- Smart-Lok^{™*} (Trail mode)
- Rock sliders and heavy-duty

COLOR



THE CLOSEST YOU'LL GET TO A LUXURY VEHICLE IN THE BACKCOUNTRY.

COLOR

KEY FEATURES

Rotax HD10 engine Engine Power: 72 hp

- Heavy-duty front steel bumper and aluminum rock slider
- Unique Lone Star color and trim
- 4,500 lb winch
- Arched front A-arms





MUD DOESN'T STAND A CHANCE.

KEY FEATURES Rotax HD10 engine

Engine Power: 72 hp Snorkeled CVT and relocated engine air intake

- Smart-Lok (Mud mode)
- Relocated 4,500 lb winch with synthetic rope
- Rock sliders and heavy-duty bumper
- Arched front A-arms



ACCESSORY LIST

This Vehicle: Defender XT-P

- 1 Half windshield
- 2 Sport Roof
- 3 Half Doors

PEACE OF MIND COMES STANDARD *SMART-LOK WAS DEVELOPED IN CONJUNCTION WITH TEAM INDUSTRIES, A MARKET LEADER IN THE DRIVETRAIN INDUSTRY.



WE'RE BUILT FOR HARD WORK OUTLANDER



UNREASONABLE ENGINEERING, REASONABLE PRICE TAG.

KEY FEATURES

Rotax engine options: 450/570 Engine Power: 38 hp/48 hp

- Torsional Trailing arm Independent (TTI) rear suspension
- 1,300 lb (590 kg) towing capacity

COLOR

*Also available in 2-passenger

MAX configuration



*Also available in 2-passenaer MAX configuration

OUTLANDER



EXPLORE WITH COMFORT AND CONFIDENCE.

KEY FEATURES

Rotax engine options: 450/570 Engine Power: 38 hp/48 hp

- Tri-Mode Dynamic Power Steering (DPS)
- Torsional Trailing arm Independent (TTI) rear suspension
- 12 in. cast-aluminum wheels



*Also available in 2-passenger MAX configuration

YOUR READY-FOR-ANYTHING HUNTING COMPANION.

KEY FEATURES

Rotax engine options: 450/570 Engine Power: 38 hp/48 hp

- 3,000 lb (1,361 kg) WARN winch with roller fairlead
- 26 in. Carlisle† ACT HD 6-ply tires on 12 in. aluminum wheels
- Full underbody aluminum skid plate

Share British



L **OUTLANDER**

OUTLANDER



MUD DOESN'T STAND A CHANCE.

KEY FEATURES

Rotax 570 engine

- Engine Power: 48 hp Rotax snorkeled V-Twin engine with
- relocated CVT intake and outlet
- · Relocated radiator
- 28 in. ITP Mega Mayhem[†] tires on 12 in. cast-aluminum wheels
- Tri-Mode Dynamic Power Steering (DPS)
- **COLOR**



MAVERICK X3

THE X3 WASN'T BUILT FOR LEISURELY DRIVES IN THE COUNTRYSIDE. IT WAS BUILT TO MAKE YOUR EYEBALLS RATTLE IN YOUR HEAD. FROM ITS AGGRESSIVE FUTURE-FORWARD DESIGN TO ITS ERGO-LOK COCKPIT THAT PUTS THE DRIVER AT THE HEART OF THE VEHICLE, IT'S ENGINEERED TO FEAST ON ANY TERRAIN WITH UP TO 172 TURBOCHARGED HORSES.

MAVERICK X3

DEFIANT

The X3 is unlike any other side-by-side. It doesn't see dunes, trails, and rocks as terrain. It sees them as one big playground.

PRECISE

Out there, you're going to want a vehicle that goes exactly where you tell it to. With a lightweight chassis and sport-tuned suspension, the X3 is just that vehicle.

POWERFUL

0-60 MPH in 4.4 seconds. Need we say more? Okay: 172 turbocharged horses, and 125 lb-ft of torque at 6,500 RPM. Let 'er rip!

MAVERICK



YOUR FIRST STEP TOWARDS OFF-ROAD DOMINANCE.

KEY FEATURES

Rotax ACE turbocharged triple-cylinder engine Engine Power: 120 hp

- FOX 2.5 PODIUM shocks
- Front and rear 20 in. suspension travel
- 14 in. aluminum wheels

COLOR



*Also available in 4-passenger MAX configuration

MAVERICK X3

TURBO

ស

MAVERICK X3



AN EVEN MORE POWERFUL STEP TOWARDS OFF-ROAD DOMINANCE.

KEY FEATURES

Rotax ACE turbocharged triple-cylinder engine with integrated intercooler Engine Power: 172 hp

- FOX 2.5 PODIUM shocks
- 14 in. aluminum wheels

• 20 in. front and rear suspension travel

COLOR

*Also available in 4-passenger **MAX** configuration

CONQUER IT ALL WITH UNQUESTIONABLE X3 CAPABILITY.

KEY FEATURES

MAVERICK

ACCESSORY LIST

Rotax ACE turbocharged triple-cylinder engine with integrated intercooler Engine Power: 172 hp

- FOX 2.5 PODIUM RC2 shocks
- 14 in. aluminum beadlock wheels
- Smart-Lok (Trail Activ)
- 20 in. front and rear suspension travel



*Also available in 4-passenger MAX configuration



DESERTS, DUNES, DUST... IT DOES IT ALL. EASILY.

KEY FEATURES

Rotax ACE turbocharged triple-cylinder engine with integrated intercooler Engine Power: 172 hp

- Fully adjustable FOX front 2.5/ rear 3.0 PODIUM RC2 Piggyback/ remote reservoir shocks with bypass
- Full roof, heavy-duty HMW skid plate, and 4-point harness
- 14 in. aluminum beadlock wheels

- Smart-Lok (Trail Activ)
- 22 in. front and 24 in. rear suspension travel

COLOR



*Also available in 4-passenger MAX configuration

This vehicle: Maverick X3 TURBO R

- 1 Half windshield
- Baja Designs XL Sport LED lights, light support bar
- 4 Lighted whip flag, rear windscreen
- 5 LinQ 8 gal cooler box



• 14 in. aluminum wheels with

30 in. Maxxis Liberty tires

• Rock sliders and tow hooks

COLOR

THE ROCKS WILL NEVER KNOW WHAT HIT 'EM.

KEY FEATURES

Rotax ACE turbocharged triple-cylinder engine Engine Power: 120 hp

- SUPERWINCH 4,500 lb (2,041 kg) with synthetic rope
- Smart-Lok (Rock mode) • FOX 2.5 PODIUM QS3† shocks

TURBO AVERICK X3 X rc

mr TURBO

X3X

MAVERICK

HIT THE ROCKS WITH EVEN MORE POWER.

KEY FEATURES

Rotax ACE turbocharged triple-cylinder engine with integrated intercooler

Engine Power: 172 hp

- Fully adjustable FOX front 2.5/ rear 3.0 PODIUM RC2 Piggyback/ remote reservoir shocks with bypass
- Full aluminum roof
- Smart-Lok (Rock mode)

- SUPERWINCH 4,500 lb (2,041 kg) with synthetic rope
- 14 in. aluminum beadlock wheels with 30 in. Maxxis Liberty tires
- 22 in. front and 24 in. rear suspension travel
- · Aluminum roof, rock sliders, intrusion bar and tow hooks

COLOR





DO YOUR WORST, MUD. WE'VE DONE OURS.

KEY FEATURES

Rotax ACE turbocharged triple-cylinder engine Engine Power: 120 hp

- Snorkeled CVT and relocated
- SUPERWINCH 4,500 lb (2,041 kg)
- Smart-Lok (Mud mode)



- engine air intake
- with synthetic rope
- COLOR

• 14 in. aluminum wheels with

• FOX 2.5 PODIUM QS3 shocks

30 in. ITP Cryptid tires



GIVE MUD WHAT IT DESERVES WITH EVEN MORE POWER.

Rotax ACE turbocharged triple-cylinder engine with integrated intercooler Engine Power: 172 hp

- Snorkeled CVT and relocated engine air intake
- SUPERWINCH 4,500 lb (2,041 kg) with synthetic rope
- Smart-Lok (Mud mode)
- FOX 2.5 PODIUM QS3 shocks
- 22 in. front and 24 in. rear suspension travel
- 14 in. aluminum beadlock wheels with 30 in. ITP Cryptid tires

COLOR



This vehicle: Maverick X3 X rs

- 1 Front and rear pre-runner bumper
- 2 40 in. Baja Designs ONX6 Arc LED Light Bar

ACCESSORY LIST

A UNIQUE FRONT DIFFERENTIAL:

FULLY LOCKABLE

SMART-LOK IS A FULLY LOCKABLE ON-THE-FLY FRONT DIFFERENTIAL

WITH ELECTRONICALLY-CONTROLLED AUTOMATIC MODES THAT WILL

MULTI-MODE

ON-THE-FLY

ALWAYS PROVIDE MAXIMUM TRACTION IN EVERY CONDITION.

NEW **NAVERICKSPORT**

MAVERICKS, MEET THE MAVERICK SPORT, OUR MOST VERSATILE MAVERICK YET. AT 60 INCHES WIDE AND WITH TWO 1000 CC ROTAX ENGINES TO CHOOSE FROM, YOU CAN GO FROM THE TRAILS TO THE DESERT TO ROCKS ALL IN THE SAME RIDE. WE'VE PUSHED ITS LIMITS. NOW IT'S YOUR TURN.

DARING

When you put X3 DNA into a 60-inch frame, you don't just get a Maverick Sport, you get a way of life. You get power, precision, and the unmatched ability to go from the trails to the desert to the rocks and back again.

CONFIDENT

Stability, capability, driveability — they're all the building blocks of confidence. It's what you want in a vehicle, so it's precisely what we put into the Maverick Sport.

PRECISE

Precision is a word that gets tossed around a lot. But when you extend your wheelbase to be longer than the competition, and then add a sport-tuned suspension, precision is exactly what you get. What does that mean, exactly? You point. It goes.

WE'RE BUILT FOR PERFORMANCE

MAVERICKSPORT



PERFORMANCE THAT WON'T BREAK THE BANK.

KEY FEATURES

Rotax 1000 V-Twin engine Engine Power: 75 hp

- FOX 2.0 PODIUM shocks
- 12 in. cast-aluminum wheels
- with Maxxis Bighorn 2.0† tires • Premium half door

COLOR



THE EASY-HANDLING, DO-IT-ALL WEEKEND WARRIOR.

KEY FEATURES

Rotax engine options: 1000 V-Twin/ 1000R V-Twin

Engine Power: 75 hp / 100 hp

- Dynamic Power Steering (DPS)
- 12 in. cast-aluminum wheels
- with Maxxis Bighorn 2.0 tires
- Can-Am LED Signature Light
- Premium half door
- Painted plastics for premium look

This vehicle: Maverick Sport DPS 1000R

- Lonestar Racing aluminum roof, 39 in. (99 cm), double stacked LED light bar (270 watts), Lonestar Racing mounts for 39 in. (99 cm) double stacked LED light bar
- Lonestar Racing front & rear intrusion bars
- Beard suspension seats
- Lonestar Racing rock sliders

MAVERICK SPORT



WE'RE BUILT FOR PERFORMANCE /PENEGRIJE

OUR MOST ATTAINABLE ALL-OUT PERFORMANCE MACHINE.

COLOR

KEY FEATURES

Rotax engine options: 570/850/1000R

Engine Power: 48 hp/78 hp/91 hp

- NEW 48 in. wide Torsional
- Trailing arm Independent (TTI) rear suspension
- FOX PODIUM 1.5 shocks (850 and 1000R)

RENEGADE



COLOR

(1000R only)

EXPERTLY ENGINEERED FOUR-WHEELED FURY.

KEY FEATURES

Rotax engine options: 850/1000R Engine Power: 78 hp/91 hp

- FOX PODIUM 1.5 RC2 shocks
- 12 in. cast-aluminum beadlock wheels
- Tri-Mode Dynamic Power Steering (DPS)

COLOR

BE WARNED, MUD. BE WARNED.

KEY FEATURES

Rotax 570 engine Engine Power: 48 hp

- Rotax snorkeled V-Twin engine with relocated CVT intake and outlet
- Mud performance tires on beadlock wheels
- FOX PODIUM 1.5 shocks





MORE POWER MEANS MORE MUD CONQUERING.

KEY FEATURES

Rotax 1000R engine Engine Power: 91 hp

- Rotax snorkeled V-Twin engine with relocated CVT intake and outlet
- Mud performance tires on beadlock wheels
- FOX PODIUM 1.5 QS3 shocks







WE'RE BUILT FOR ADVENTURE OUTLANDER



A WHOLE LOT OF GO FOR A LOT LESS DOUGH.

KEY FEATURES

KEY FEATURES

650/850/1000R

Rotax engine options:

with roller fairlead

• Front and rear bumpers

Engine Power: 62 hp/78 hp/91 hp

• 3,000 lb (1,361 kg) WARN winch

• Painted plastics for premium look

Rotax engine options: 650/850 Engine Power: 62 hp/78 hp

• NEW 48 in. wide Torsional Trailing arm Independent (TTI) rear suspension

COLOR

STYLE, COMFORT AND CAPABILITY ON FOUR WHEELS.

• 1,650 lb (750 kg) towing capacity



ENJOY LONGER RIDES WITH COMFORT AND CONFIDENCE.

KEY FEATURES

Rotax engine options: 650/850/1000R Engine Power: 62 hp/78 hp/91 hp

- Tri-Mode Dynamic Power Steering (DPS)
- NEW 48 in. wide Torsional Trailing arm Independent (TTI) rear suspension

COLOR

*Also available in 2-passenger MAX configuration (650 only)

OUTLANDER XT

OUTLANDER



THE PERFORMANCE YOU NEED TO EXPAND YOUR OFF-ROAD CAPABILITIES.

KEY FEATURES

Rotax engine options: 850/1000R Engine Power: 78 hp/91 hp

- FOX PODIUM 1.5 QS3 shocks
- 14 in. cast-aluminum beadlock wheels
- Front and rear bumpers



*Also available in 2-passenger **MAX** configuration

*Also available in 2-passenger

(650, 850 only)

COLOR/ENGINE

MAX configuration

This vehicle: Outlander MAX XT

LinQ 32 gal (124 L) trunk box, trunk box panels



TAILOR MADE FOR OFF-ROAD, ON-THE-HUNT RIDING.

KEY FEATURES Rotax 1000R engine

Engine Power: 91 hp

- 3,000 lb (1,361 kg) WARN winch with roller fairlead
- 26 in. Carlisle ACT HD 6-ply tires on 12 in. aluminum wheels

• Full underbody aluminum skid plate



OUTLANDER

OUTLANDER X XC



COLD WEATHER CAPABLE FOR YEAR-ROUND RIDING.

KEY FEATURES

Rotax engine options: 650/850 Engine Power: 62 hp/78 hp

- 3,000 lb (1,361 kg) WARN winch with roller fairlead
- Heated grips and visor outlet
- CVT with extra low L-gear

COLOR

*Also available in 2-passenger MAX configuration

mr 650 **OUTLANDER**



BEST-IN-CLASS POWER FOR BEST-IN-MUD CAPABILITIES.

KEY FEATURES Rotax 650 engine

Engine Power: 62 hp

- Rotax snorkeled V-Twin engine with relocated CVT intake and outlet
- Relocated radiator

850 **OUTLANDER** X mr

9X9

OUTLANDER MAX



COLOR

AN EXTRA JOLT OF POWER FOR THE MUD.

KEY FEATURES Rotax 850 engine

Engine Power: 78 hp

- Rotax snorkeled V-Twin engine with relocated CVT intake and outlet
- · Relocated radiator
- FOX PODIUM 1.5 shocks

MAXIMIZE YOUR POWER IN THE MUD.

KEY FEATURES Rotax 1000R engine

mr 1000R

OUTLANDER X

6X6 XT

OUTLANDER MAX

Engine Power: 91 hp • Rotax snorkeled V-Twin

- engine with relocated CVT intake and outlet
- Relocated radiator
- •FOX PODIUM 1.5 QS3 shocks
- •59 in. wheelbase

COLOR

FINE-TUNED, ENGINEERED ADRENALINE.

KEY FEATURES Rotax 1000R engine

- Engine Power: 91 hp • FOX PODIUM 1.5 RC2 shocks
- 14 in. cast-aluminum beadlock wheels
- Intelligent Throttle Control (iTC™) with riding modes



OUTLANDER MAX LIMITED

KEY FEATURES Rotax 1000R engine

- Air Control Suspension (ACS)
- Garmin† Montana† 650t touchscreen GPS



COLOR

COLOR

TRAILS HAVE NEVER FELT SO LUXURIOUS.

Engine Power: 91 hp

- with FOX Air Assist
- Intelligent Throttle Control (iTC) with riding modes



YOUR BEST ALLY FOR WORK.

KEY FEATURES Rotax 650 engine Engine Power: 62 hp

- 700 lb (318 kg) capacity Dual-Level™ cargo box with modular accessories
- Selectable 4W/6WD with Visco-Lok QE auto-locking front differential
- Tri-Mode Dynamic Power Steering (DPS)

COLOR





COLOR

WORK BETTER WITH MORE FEATURES.

KEY FEATURES Rotax 1000 engine

- Engine Power: 82 hp • Intelligent Throttle Control (iTC) with riding modes
- 3,000 lb (1,361 kg) WARN winch with roller fairlead
- Continuously Variable Transmission (CVT) with extra low L-gear

COLOR



WE'RE BUILT FOR ADVENTURE WAVERICK TRAIL



YOUR FIRST STEP TOWARDS THE TRAILS.

KEY FEATURES

Rotax engine options: 800 V-Twin/1000 V-TwinEngine Power: 51 hp/75 hp

- 12 in. (30.5 cm) steel wheels
- Ergoprint seats

COLOR

YOUR SENSE OF ADVENTURE IS ITS ONLY LIMITATION.

KEY FEATURES

Rotax engine options: 800 V-Twin/1000 V-Twin

Engine Power: 51 hp/75 hp

- Dynamic Power Steering (DPS)
- 12 in. cast-aluminum wheels
- Can-Am LED Signature
- Half Door (1000 V-Twin)
- Lockable rear differential
- Painted plastic for a premium look

COLOR



This vehicle: Maverick Trail DPS

- DragonFire aluminum roof
- 2 DragonFire front intrusion bar
- 3 DragonFire front bumper
- DragonFire rock sliders
- Beard suspension seats

COMMENDER

IT'S A LIBERATING FEELING WHEN YOU KNOW YOU CAN GO WHEREVER, WHENEVER ON A MOMENT'S NOTICE. CAN-AM COMMANDERS COME BUILT TO HANDLE ANY TERRAIN, SO EMBRACE THE SPIRIT OF ADVENTURE AND GET OUT THERE.

PERFORMANCE

Often described as the most versatile side-by-side on the market, Commander is built to tackle any task thrown its way. Whether you use it for recreation, utility, or anything else, Commander is engineered from the ground up to excel at any task given to it.

HANDLING

Commander is built fully equipped with the tools needed to dominate any terrain that you ride or work on. Over, under, or through, Commander has got your back.

RIDER-FOCUSED DESIGN

Whatever is riding with you, gear or your buddies, Commander has you covered. Rider-focused design mixed with industry exclusive storage solutions means everything, including you, is kept comfortable and secure.

WE'RE BUILT FOR ADVENTURE

VERSATILITY MEETS VALUE.

KEY FEATURES Rotax 800R V-Twin engine

Engine Power: 71 hp

- Torsional Trailing arm Independent (TTI) rear suspension with external sway bar
- Industry's exclusive Dual-Level cargo box
- 27 in. Maxxis Bighorn 2.0 tires
- Adjustable driver's seat and tilt steering

COLOR

EXPLORE WITH COMFORT AND CONFIDENCE.

KEY FEATURES

COMMANDER

Rotax engine options: 800R V-Twin/1000R V-Twin Engine Power: 71 hp/92 hp

- Tri-mode Dynamic Power Steering (DPS)
- Visco-Lok QE
- 14 in. cast-aluminum wheels with Maxxis Bighorn 2.0 tires

COLOR

*Also available in 4-passenger MAX configuration

THE STYLE YOU WANT WITH THE VERSATILITY AND PEACE OF MIND YOU NEED.

KEY FEATURES

Rotax engine options: 800R V-Twin/1000R V-Twin Engine Power: 71 hp/92 hp · Heavy-duty front bumper

- and rugged bed rails • 4,500 lb (2,041 kg) winch
- Mud guard

COLOR



*Also available in 4-passenger MAX configuration



THE UPPER ECHELON OF OFF-ROAD CAPABILITY.

KEY FEATURES

Rotax 1000R V-Twin engine Engine Power: 92 hp

- FOX 2.0 PODIUM QS3
- Sound system
- Garmin Montana 650t touchscreen GPS
- 2 piece full hard roof, half windshield and rear net

COLOR





• Limited seat trims

This vehicle: Commander Limited

- Half doors
- Rock sliders

COMMANDER

COMMANDER



OUTLANDER











KEY FEATURES	BASE		DPS		ХТ			NORTH EDITION		
Rotax engine options	650	850	650	850	1000R	650	850	1000R	650	850
Engine power	62 hp	78 hp	62 hp	78 hp	91 hp	62 hp	78 hp	91 hp	62 hp	78 hp
Engine type	V-T	win		V-Twin			V-Twin		V-1	win
Intelligent Throttle Control (iTC) with riding modes					х			х		
Tri-Mode Dynamic Power Steering (DPS)				х			x			x
Shocks	Oil		Oil			Oil			Oil	
Wheels	12 in. steel		14 in. cast-aluminum			14 in. cast-aluminum			14 in. cast-aluminum	
3,000 lb (1,361 kg) WARN winch with roller fairlead					x				x	
Bumpers							Front and rear			
Package extras									tle and visor outlet, mudguards	
Available in 2-passenger MAX configuration*			x			x			x	
Color options*	Viper Red		Orange			Black & C Intense F Mossy 0a Country (650, 85	Red ak Break-Up Camo†	Black & Can-Am Red Intense	White	

OUTLANDER 450/570











	•							
KEY FEATURES	ВА	SE	DF	PS	хт	MOSSY OAI		X mr
Rotax engine options	450	570	450	570	570	450	570	570
Engine power	38 hp	48 hp	38 hp	48 hp	48 hp	38 hp	48 hp	48 hp
Engine type	Single cylinder	V-Twin	Single cylinder	V-Twin	V-Twin	Single cylinder	V-Twin	V-Twin
Tri-Mode Dynamic Power Steering (DPS)			×	(х	,	(х
Torsional Trailing arm Independent (TTI) rear suspension	:	x	×	·	x	,	x	
Wheels	12 in.	. steel	12 in. cast-	-aluminum	12 in. cast-aluminum	12 in. cast	-aluminum	12 in. cast-aluminum
3,000 lb (1,361 kg) WARN winch with roller fairlead					x	х		
Bumpers					Front and rear	Front a	nd rear	Front
Package extras						Kolpin 6.0 Impa under body alum heated grips reinforced	inum skid plate, and throttle,	Mud performance tires, relocated radiator, mud-riding footrests, X-package coloration, graphics and seat cover
Available in 2-passenger MAX configuration*		x	×	c	x			
Color options*	Viper Red Green		Orange Green Mossy Oak Bro		Hyper Silver Intense Red	Mossy Oak Br Country Came		Sunburst Yellow











MOSSY OAK HUNTING EDITION	ХТ-Р		Ххс	X mr			MAX LIMITED
1000R	850	1000R	1000R	650	850	1000R	1000R
91 hp	78 hp	91 hp	91 hp	62 hp	78 hp	91 hp	91 hp
V-Twin	V-T	win	V-Twin		V-Twin		V-Twin
x		x	x			x	x
x	:	x	x		x		x
Oil	FOXPODIUM 1.5 QS3		FOX PODIUM 1.5 RC2	Oil	FOX PODIUM 1.5	FOX PODIUM 1.5 QS3	Air Control Suspension (ACS) with FOX Air Assist
12 in. cast-aluminum	14 in. cast-aluminum beadlock		14 in. cast-aluminum beadlock	12 in. cast- aluminum with LIMITED finish	14 in.cast-aluminum		14 in. cast-aluminum with LIMITED finish
х		x			x	x	x
Front and rear	Front a	ind rear	Front sport with pre-runner	Front		Front and rear	Front and rear
Kolpin 6.0 Impact gun boot, full underbody aluminum skid plate, heated grips and throttle, reinforced seat skin				Mud performance tires, relocated radiator, mud-riding footrests, X-package coloration, graphics and seat cover		ge coloration,	Garmin Montana 650t touchscreen GPS, mudguards, comfort grips
	:	x				x	
Mossy Oak Break-Up Country Camo	Carbon Black & S	Sunburst Yellow	■ Black, Hyper Silver & Sunburst Yellow	Sunburst Yell	ow	Sunburst Yellow III Gold, Black & Can-Am Red	■ Boreal Green

 $[\]hbox{*Some colors or engine options may not be available with the 2-passenger configuration}.$

OUTLANDER MAX 6X6





KEY FEATURES	DPS	хт
Rotax engine options	650	1000
Engine power	62 hp	82 hp
Engine type	V-Twin	V-Twin
Intelligent Throttle Control (iTC) with riding modes		x
Tri-Mode Dynamic Power Steering (DPS)	x	x
Continuously Variable Transmission (CVT) with Extra Low L-gear	x	x
Shocks	Oil	Oil
Wheels	12 in. cast aluminum	12 in. cast aluminum
700 lb (318 kg) capacity Dual-Level cargo box with modular accessories	x	x
3,000 lb (1,361 kg) WARN winch with roller fairlead		x
Front bumpers		x
Color options*	Green	Pure Magnesium Metallic

36 37







KEY FEATURES	BASE			х	хс	X mr		
Rotax engine options	570	850	1000R	850	1000R	570	1000R	
Engine power	48 hp	78 hp	91 hp	78 hp	91 hp	48 hp	91 hp	
Engine type		V-Twin		V-1	win	V-1	win	
Intelligent Throttle Control (iTC) with riding modes			x	x			x	
Tri-Mode Dynamic Power Steering (DPS)					x		x	
Shocks	Oil	FOX Poo	lium 1.5	FOX Podio	ım 1.5 RC2	FOX Podium 1.5	FOX Podium 1.5 QS3	
Tires	25 in. ITP Holeshot† ATR			25 in. ITP H	loleshot ATR	28 in. ITP Mega Mayhem	30 in. ITP Cryptid	
Wheels	12 in. cast-aluminum			12 in. cast-alu	minum beadlock	12 in. cast-aluminum beadlock	14 in. cast-aluminum beadlock	
Bumpers		Front		Fr	ont	Front and rear		
Aluminum skid plate				Ce	nter	Front, Center		
Package extras						Snorkel with relocated CVT intake and outlet, mudguards X-package coloration, graphics and seat cover, 3,000 lb (1,361 kg) WARN winch with roller fairlead		
Color options*	Sunburst Yellow		■ Black, Grey & Sunburst Yellow	■ Black, Grey & Sunburst Yellow ■ Triple Black	■ Black, Grey & Sunburst Yellow	Carbon Black & Sunburst Yellow Gold, Black & Can-Am Red		

MAVERICK X3











	-		-			-	-	1.0	
KEY FEATURES	MAVERICK X3 TURBO		MAVERICK X3 X ds TURBO R	MAVERICK X3 X rs TURBO R	MAVE	MAVERICK X3 X mr			
Rotax Triple-cylinder engine options	TURB0	TURBO R	TURBO R	TURBO R	TURB0	TURBO R	TURBO	TURBO R	
Horsepower	120 hp	172 hp	172 hp	172 hp	120 hp	172 hp	120 hp	172 hp	
Fully integrated intercooler		х	x	x		x		х	
Quick Response System X (QRS-X) CVT with high airflow	:	x	x	x	x	х	х	х	
Double A-arm front suspension with sway bar and 4-link Torsional Trailing-arm X (TTX) with sway bar		x	x	x	x	x	x	x	
Industry leading front and rear suspension travel	20 in.	/20 in.	20 in./20 in.	22 in./24 in.	18 in./18in.	22 in./24 in.	18 in./18in.	22 in./24 in	
Low seating position		x	х	x	x	x	х	х	
Ergo-Lok cockpit with four way adjustable seats and multifunction analog/digital gauge	х		x	x	x	x	x	х	
Ultra efficient and lightweight chassis		x x		x	×	x	х	х	
Hightorque Tri-Mode Dynamic Power Steering (DPS)	x		x	×	x	x	x	x	
RF Digitally Encoded Security System (D.E.S.S.**) with Start/Stop button	х		x	х	x	х	х	x	
LED headlights and tail lights with unique Can-Am LED signature	х		x	x	x	x	х	х	
Integrated front bumper, full High Molecular Weight (HMW), quarter-door		x	x	x	x				
Smart-Lok* Full lockable on-the-fly front differential with electronically-controlled automatic modes			Smart-Lok with TRAIL and TRAIL ACTIV modes.	Smart-Lok with TRAIL and TRAIL ACTIV modes.		Smart-Lok with TRAIL and ROCK modes.		Smart-Lok with TRAIL and MUD modes.	
Package extras	F0X 2.5	minum wheels, PODIUM ck shocks	14 in. cast-aluminum wheels with 29 in. Maxxis Bighorn 2.0 tires and fully adjustable FOX 2.5 PODIUM RC2 Piggyback shocks	14 in. cast-aluminum wheels with 30 in. Maxxis Bighorn 2.0 tires, fully adjustable FOX front 2.5/rear 3.0 PODIUM RC2 Piggyback/remote reservoir shocks with bypass, full roof, heavy-duty HMW skid plate, 4-point harness with shoulder pads and X-package trims and graphics	2.0 heavy-duty full High Molecular Weight (HMW) skid plate with differential and under bumper with 0.8 skid plates, UHMW rock sliders, front and rear suspension arm HMW protectors. Turbo specific: Quarter-doors and FOX 2.5 PODIUM Figgyback shocks with 0.83. Turbo R specific: 4,5001 Half-doors, fully adjustable FOX front 2.5/rear with 3.0 PODIUM RC2 Piggyback/remote reservoir 14 in. Ca		with QS3, fro High Molecula skid plate, front and re 4,500 lb (2, with synt 14 in. Cast-alu	UM Piggyback nt bumper, full r Weight (HMW half-doors, ear tow hook, 041kg) winch hetic rope, iminum wheels P Cryptid tires	
Available in 4-passenger MAX configuration		x	х	x			44	DOM:	
Color options	White Hyper Silver & Sunburst Yellow	White	Platinum Satin Phoenix Orange Triple Black	■ Platinum Satin ■ Triple Black ■ Gold, Can-Am Red & Hyper Silver	Carbon Black & Octane Blue with black cage	■■ Carbon Black & Octane Blue with blue cage	Carbon Black & Sunburst Yellow with black cage	Carbon Black & Sunburs Yellow wi yellow cage	







KEY FEATURES	MAVERICK SPORT	MAVERICK SPORT DPS			
Rotax engine option	1000 V-Twin	1000 V-Twin	1000R V-Twin		
Horsepower	75 hp	75 hp	100 hp		
Ground Clearance	12 in. (30.5 cm)			
Double A-arm with sway bar front suspension	х	x	х		
TTA rear suspension with sway bar	х	x	х		
Shocks	F0X 2.0) PODIUM			
Quick response system (QRS) CTV with high airflow ventilation and Electronic Drive Belt Protection	ve x x		x		
Electronic Hill Descent Control	x	x	x		
Adjustable driver's seat and tilt steering	x	x	x		
12 in. (30.5 cm) cast-aluminum wheels with 27 in. (68.6 cm) Maxxis Bighorn 2.0 Tires	x	x	x		
Class-leading 5.3 gal (20.2 L) of storage capacity	х	x	х		
Integrated front steel bumper and full skid plates	х	x	х		
Ergoprint seats with color accents		x	х		
Premium Half-doors	x	x	х		
Dynamic Power Steering		x	х		
True 4-mode traction system with Visco-Lok QE		x	х		
SPORT/EC0™ modes		х	x		
Unique Can-Am LED Signature Lights		х	х		
1-year maintenance free and easy access to key maintenance components*	×	x	х		
Color options	White	Can-Am Red	Can-Am Red Sunburst Yellow		

MAVERICK TRAIL





KEY FEATURES	MAVERICK 1	RAIL	MAVERI	MAVERICK TRAIL DPS		
Rotax engine option	800 V-Twin	1000 V-Twin	800 V-Twin	1000 V-Twin		
Horsepower	51 hp	75 hp	51 hp	75 hp		
LxWxH		300.5 x 127 x 175	.5 cm (118 x 50 x 69.1 in.)			
Ground Clearance		10 io	n. (25.4 cm)			
Double A-arm with sway bar front suspension	x	х	x	x		
TTA with sway barrear suspension	х	х	x	x		
Ouick response system (QRS) CTV with high airflow ventilation and Electronic Drive Belt Protection	х	x	x	x		
Electronic Hill Descent Control	x	х	x	x		
Adjustable driver's seat and tilt steering	x	х	x	x		
12 in. (30.5cm) wheels with 26 in. (66cm) Carlisle ACT Tires	х	x	х	x		
Class-leading 5.3 gal (20.2 L) of storage capacity	x	х	x	x		
Integrated front steel bumper and full skid plates	x	х	x	x		
Ergoprint seats with color accents			х	x		
Half-doors		х		x		
Dynamic Power Steering			x	x		
True 4-mode traction system with Visco-Lok QE			х	x		
SPORT/ECO modes		1.60	х	x		
Cast aluminum wheels		, 14th (10)	x	x		
Unique Can-Am LED Signature Lights			x	x		
1-year maintenance free and easy access to key maintenance components*	x	x	х	х		
Color options*	☐ White		Can-Am Red	Can-Am Red Sunburst Yellow Mossy Oak Break-Up Country Came		



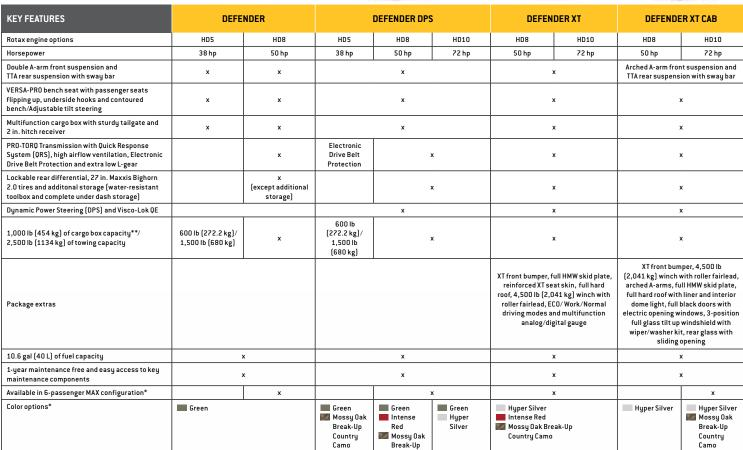












COMMANDER





Country





				- 4			
KEY FEATURES	COMMANDER	COMMAND	COMMANDER DPS		NDER XT	COMMANDER LIMITED	
Rotax V-Twin engine options	800R	800R	1000R	800R 1000R		1000R	
Horsepower	71 hp	71 hp	92 hp	71 hp	92 hp	92 hp	
Double A-arm front suspension with sway bar and Torsional Trailing arm Independent (TTI) rear suspension with sway bar	x	x	x		x	x	
Industry's exclusive Dual-Level cargo box	х	х			х	х	
Adjustable driver's seat and tilt steering	х	х		х		x	
27 in. Maxxis Bighorn 2.0 tires	х	х		х		х	
14 in. cast-aluminum wheels		х		x		х	
Tri-Mode Dynamic Power Steering (DPS) and Visco-Lok QE		х		x		х	
Package extras		Intelligent Throttle control (ITC)		Intelligent Throttle Control (iTC), Heavy-duty front bumper, 4500 lb (2,041 kg) winch, Rugged bed rails, Mudguards, Analog/Digital gauge		Garmin Montana 650t touchscreen GPS, bluetooth ready sound system with four integrated speakers, iPod¹-iPhone¹ connector with gauge controls, USB port and auxiliary input, 4,500 lb (2,041 kg) winch, heavy-duty front bumper, rugged bed rails, mudguards, 2-piece full hard roof, half windshield and rear net, analog/digital gauge, limited seat trim	
Available in 4-passenger MAX configuration*		х			х	х	
Color options*	☐ White	Green		Boreal Green Black & Octane Blue	Boreal Green Black & Octane Blue Mossy Oak Break-Up Country Camo	Triple Black	

^{*}Some colors or engine options may not be available with the 4-passenger configuration.










DEFENDER MOSSY OAK HUNTING EDITION	DEFENDER XT-P	DEFENDER X mr	DEFENDER MAX LONESTAR	
HD10	HD10	HD10	HD10	
72 hp	72 hp	72 hp	72 hp	
х	x	Arched A-arm front suspension and TTA rear suspension with arched lower arms and sway bar	Arched A-arm front suspension and TTA rear suspension with arched lower arms and sway bar	
x	x	x	х	
x	x	x	х	
x	x	x	х	
x	x	Lockable rear differential, ITP Cryptid 30 in. tires and additional storage	28 in. Maxxis Bighorn 2.0 tires	
x	DPS only	x	x	
x	600 lb (272.2 kg)/2,500 lb (1,134 kg)	×	х	
Heavy-duty front steel bumper, 4,500 lb (2,041 kg) winch with roller fairlead full HMW underbody skid plate with front aluminum pre-runner skid plate, full hard roof, half windshield, headache rack with LinQ quick-attach system, double Kolpin Stronghold gun boots - impact & tool holders, aluminum rock sliders and side mirror, ECO/Normal/Work modes, Multifunction Analog/Digital	with roller fairlead full HMW underbody skid plate with front aluminum pre-runner skid plate, I hard roof, half windshield, headache rack with Lino uick-attach system, double Kolpin Stronghold gun oots - impact & tool holders, aluminum rock sliders and side mirror, ECO/Normal/Work modes,		4,500 lb (2,014 kg) winch, heavy-duty front steel bumper, full hard roof, aluminum rock sliders, arched front and rear arms, LDNE STAR unique package trims and 14 in. (35.6 cm) cast-aluminum wheels in Hyper Silver coloration	
x	x	x	x	
x	x	x	х	
			Only in MAX version	
Mossy Oak Break-Up Country Camo	Carbon Black & Can-Am Red	■ Carbon Black & Sunburst Yellow ■ Mossy Oak Break-Up Country Camo	■ Timeless Black	

^{*}Some colors or engine options may not be available with the 6-passenger configuration. **California only: $600\,lb\,(272.2\,kg)$


Orange

Phoenix Orange



Yellow

40 41





ski-doo. Lynx. Sec-200. Evinrude. Rotax. Can-am.

©2018 Bombardier Recreational Products Inc. (BRP). All rights reserved. **, ** and the BRP logo are registered trademarks of BRP or its affiliates. Products are distributed in the U.S.A. by BRP US Inc. *Visco-Lok is a trademark of 6KN Viscodrive Gmbh. **
| All other trademarks are the property of their respective owners. **Base model dry weight shown. Because of our ongoing commitment to product quality and innovation, BRP reserves the right at any time to discontinue or change specifications, price, design, features, models or equipment without incurring any obligation. Some models depicted may include optional equipment. BRP highly recommends that all ATV drivers take a training course. For safety and training information, see your dealer or, in the U.S.A. call the ATV Safety Institute at 1 (800) 887-2887; in Canada, call the Canada Safety Council at 1.613-793-1535, poste 227. ATVs can be hazardous to operate. For your safety: always wear a helmet, eye protection, and other protective clothing, Always remember that riding and alcohol/drugs don't mix. Never into a passengers on any ATV not specifically designed by the manufacturer for such use. Never errap sassengers on any ATV not specifically designed by the manufacturer for such use. Never errap sassengers on any ATV not specifically designed by the manufacturer for such use. Never errap sassengers on any ATV not specifically designed by the manufacturer for such use. Never errap sassengers on any ATV not specifically designed by the manufacturer for such use. Never errap sassengers on any ATV not specifically designed by the manufacturer for such use. Never errap sassengers on any ATV not specifically designed by the manufacturer for such use. Never errap sassengers on any ATV not specifically designed by the manufacturer for such use. Never errap sassengers on any ATV not specifically designed by the manufacturer for such use. Never errap sassengers on any ATV not specifically designed by the manufacturer for such use. Never errap sassengers on any ATV no

